

OUR POWER, YOUR SATISFACTION



DIAMOND SERIES

Industrial pumps

DHS / JHS series





Hopper series

Series with hopper an auger feed screw to convey directly the product to hydraulic part, are the ideal machines for pumping viscous and non-flowing, with a very high solids content.

The DHS e JHS series are the hopper rectangular version with increased auger feed screw to the hydraulics. The length is customizable depending on application. Suitable for pumping substances poorly flowing up to 35% of dry substance with high viscosity which don't tend to form a bridge or blocks. The auger feed screw integrates a special device for joint protection.

• DHS series: the drive is coupled directly to the pump via a flange. This solution is extremely cost effective and compact, considerably reducing installation costs and simplifying maintenance. The forces generated by the hydraulic part are supported by the drive itself. Each drive used is adequately selected based on their specific technical parameters and are subject to numerous duration tests with heavy loads.



JHS Series: the drive is connected to the shaft inlet via a flexible coupling. This configuration is the best solution in terms of performance and durability. All the forces generated by the pump are absorbed by the bearings in the housing. These bearings have very high resistance against loads. They are assembled with extreme precision on the highest quality manufactured parts. It is the best solution when you want to guarantee duration and reliability, yet with greater installation space requirements. The bearing unit designed by us is modular and can be adapted to a DHS Series pump with lantern installed after a pump with the DHS series block housing. It is state of the art for this type of installation.





Patented Pin Joint: The pin-type joint, the actual heart of the single screw pump, is the best solution of its type on the market. It offers greater duration, reliability and reduced maintenance costs, managing to combine extreme compactness with unrivalled strength. Its particular manufacturing enables the sub-division of axial loads and torque in different elements, making it one of a kind. As well as the above, replacement of worn parts is cheap thanks to the bushes in the worn zones, avoiding costly replacement of parts (rotor, drive shaft, and female drive shaft. To resist high pressure in the pump casing up to 12 bar, the pin can be hydraulically balanced.



Base plates: The base plates, characterized by considerable thicknesses are very strong. Available in carbon steel or stainless steel. They can also be provided according to standard API 676, in a trolley version, with anti-vibration housing or on skids, according to the client's specifications.



Materials:

The parts in contact with the product of the DHS and JHS Diamond Series pumps can be manufactured in various materials.

From the version in cast iron to stainless steel (AISI 304 and AISI 316). Also, in the version in cast iron, the rotating parts are still manufactured in stainless steel AISI 420 except the auger feed screw or on request in AISI 304 / AISI 316, also for the part in contact with product.

Low pulsating flows:

Tensional stress and pulsating flow are very low. The centrifugal effect is reduced to a minimum thanks to the low operating speeds and mainly the axial development of the pump.

Shaft sealing: Different sealing systems can be installed, each solution suitable being to specific usage. The types available are: mechanical seal. single acting mechanical seal single mechanical seal




with quench, back to back double acting mechanical seal back to back or tandem, and double mechanical seals in tandem, Gland packing with or without flush and flushed packing seal.

The type of seals are all interchangeable on the standard pump. Each solution was carefully engineered while taking into consideration all the operating conditions. As well as changing the sealing system, you can also install various types of mechanical seals based on the application.

The compartments are suitable for installation of the seals manufactured according to the standards ISO EN 12756. As well as this, it is possible to use cartridge seals from the main manufacturers, also available according to standards API 682 category 1.

Joint protection: In the DHS or JHS series the joint rubber sleeve and clamp are protected from a particular device integrated inside the end of the auger feed screw. This characteristic is of considerable importance because it ensures the integrity of the joint in the case of pumping of abrasive substances or with solid blunt, without the needed to add expensive optional components.



Performance: Duration, efficiency, reliability and low consumption. With the Diamond series, we have reached the maximum levels of technological development in every aspect.

Modularity: The Diamond series is based on the concept of modularity in every characteristic: hydraulic parts, casing, seals, base plates, housing, drive shafts. Each part can be manufactured in a series of variants without changing the structure of the machine, while keeping the main spare parts standard



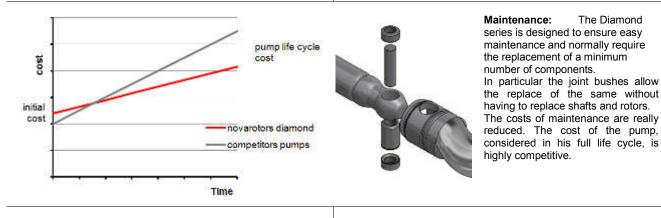




Efficiency: Maximum performance level, exceptional operating efficiency thanks to the optimum volumetric yield and high pressure and is consumption reduced to a minimum. All the Diamond series hydraulics efficiencies were calculated to guarantee the maximum found on today's market.		Versatility: The Diamond series was designed to be versatile whatever its use. For this reason it can be set up with various options and accessories suitable for every field of application. As well as the above, the peculiar features of the single screw pump are naturally taken advantage of with various types of fluids pumped, from low to the highest viscosity, clean and containing solids varying in size and nature.	
	Al the drives which are installed on have been tested for long periods and subject technical checks. We can install both electric s.	Quality Each part is manufactured according the highly restrictive quality specifications. Finishes and precision of each part are the basis of each pump manufactured. All parts are subject to specific controls based on their characteristics and	-

All the models of reducers and variators present determined characteristics in terms of strength, size of the bearings and the quality of the gears.

are subject to specific controls based on their characteristics and functionality.

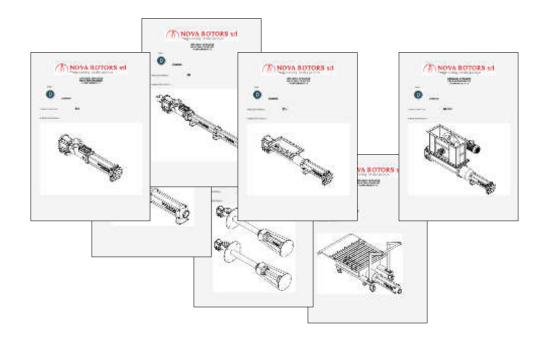


Cost / benefit : The Diamond series, thanks to the compactness of its elements combined technical success without comparison at very competitive costs. The modularity allows you to make the right solutions depending on the application to avoid paying for features you do not need, all in favor of its competitiveness.

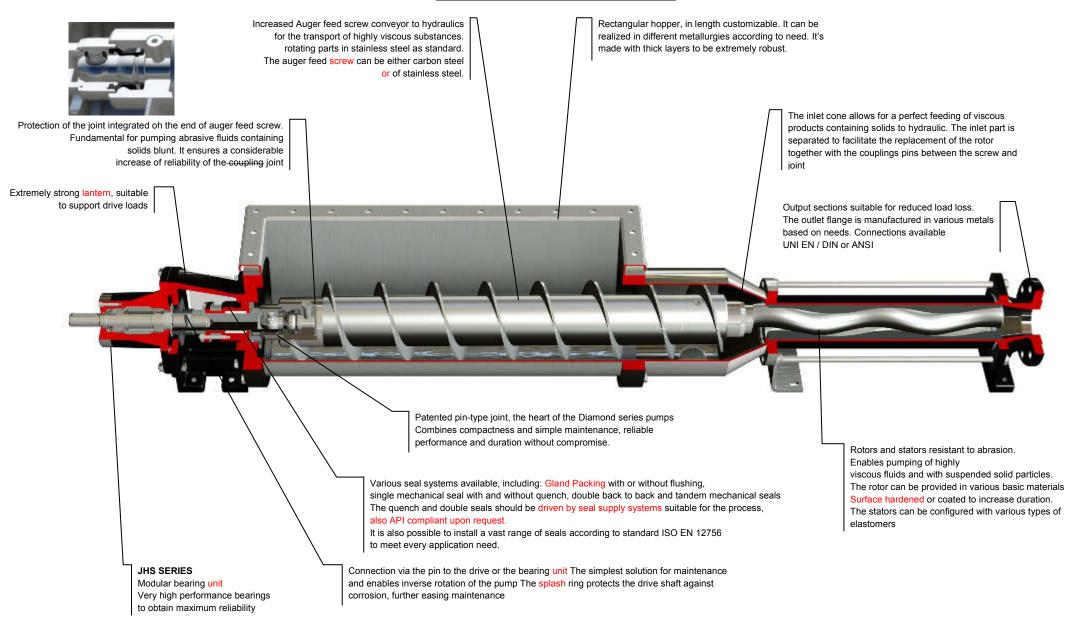
The peculiarities of the hydraulic parts of the Self-priming: progressive cavity pump allow excellent self-priming (up to 7m). The Diamond series were designed to create the minimum loss possible in the pump body, thanks to large sections and a joint compact design and fluid dynamic.

The pumps of the Diamond series are easy to install due to compactness, simplicity of operation and Ease of installation: operational flexibility thanks to the various features included.

Detailed documentation: Each pump comes with clear and detailed operating instructions. Orders are followed by experienced and qualified staff that integrates in providing detailed documentation on demand and specific for the product supplied.



Detailed characteristics





VERSION AND OPTION

Casing material

Base materials: S275JR, AISI 304, AISI 316

Materials of the sealing shaft

Base materials: AISI 420, AISI 304, AISI 316, F51(Duplex), F55 (Super Duplex) Coatings: Hardened Chrome plated HCP Chrome oxide plasma (ceramic coating)

Rotor material

Base materials: AISI 420, AISI 304, AISI 316, F51(Duplex), F55 (Super Duplex) Heat treatments: Hardening induction (only on AISI 420) Coatings: Hardened Chrome plated HCP Chrome oxide plasma (ceramic coating) Tungsten carbide HVOF

Stator material

Base materials: NBR, food grade NBR, white NBR food grade EPDM, EPDM food grade, white EPDM food grade FPM, FPM food grade HNBR, HNBR food grade SYLICON Buna-N (available on select models on request) HYPALON (available on select models on request) PTFE (available on select models on request)

Base plates

standard Base Base with risers Skid with lifting devices (For details, see the brochure constructive options, equipment and installations)

Connections

Flange UNI 2278 PN16 for pumps at 1 and 2 stage Flange UNI 2284 or 6084 PN40 for inlet unions for pumps at 4 stage Flange UNI 2285 PN64 for inlet unions for pumps at 8 stage Threaded connection GAS BSP

Sealing system

Gland packing seal B01 Gland seal with flushing B02 (flush required) Single mechanical seal G0K9 Single mechanical seal with Quench Q0K9 (buffer-Quench-pot required) Back-to-back double mechanical seal D0K9 (pressurized flushing required) Tandem double mechanical seal K0K9 (buffer / flush required) Single or double cartridge seals also in API 682 version category 1 Seal supply systems are available also in accordance to API (For construction details, see the brochure sealing systems and seals)

Optional for coupling rod Ribbon auger feed screw

(For details, see the brochure constructive options, equipment and installations)

Protection devices

Temperature probe for dry running protection (standard in the ATEX version) Flow switch Pressure switch (For details, see the brochure constructive options, equipment and installations)

Control device

Electric panel Electric panel with inverter Drive with inverter (For details, see the brochure constructive options, equipment and installations)

Equipment and optional

Stator heating jacket Hopper heating jacket Stator cover in stainless steel Tangential flanged connection or with threaded connection Separate entrance Quench Pot flushing Lantern in stainless steel Hermetic Lantern Carter to protect the motorization (For details, see the brochure constructive options, equipment and installations)

Certifications

CE ATEX



FEATURES OF USE

Operating range Flow

Flow Up to 45m³/h Pressure Up to 24 bar for the standard series (48 bar on request) Temperature from -40°C until to 150°C

Typical applications

Sewage sludge Water Treatment Industrial sludge Detergents and product for chemical industry Product of papermaking industry Water treatments Agriculture Product derived from petro-chemical Marine Industry

TABLE OF MODELS

Flow and pressure

Size	Model	Qmax 2 bar [m³/h]	rpm max	P max [bar]
D040	10L1	4	150	6
	4K2	2	150	12
	2K4	1	150	24
	16L1	6	150	4
	8K2	3	150	8
D060	20L1	8,4	150	6
	10K2	4,2	150	12
	4K4	2	150	24
	30L1	10	150	4
	16K2	5	150	8
D120	40L1	16,5	150	6
	20K2	7,5	150	12
	10K4	4,2	150	24
	60L1	25	150	4
	30K2	12,5	150	8
D300	80L1	32	150	6
	40K2	16	150	12
	20K4	8	150	24
	120L1	45	150	4
	60K2	22,5	150	8



Via Carlo Cattaneo, 19/25 36040 SOSSANO (VI) ITALY

Phone: Fax: E-Mail: Web site: +39-0444-888151 +39-0444-888152 info@novarotors.com www.novarotors.com





ISO 9001: 2008 No.:2011/1353 OHSAS 18001:2007 No.:2010/915

