


OUR POWER, YOUR SATISFACTION



DIAMOND SERIES

Industrial pumps

DHSB / JHSB series





Hopper series

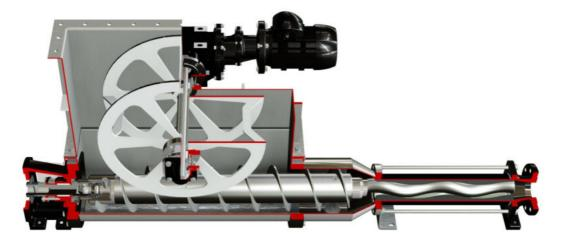
Series with hopper an auger feed screw to convey directly the product to hydraulic part, are the ideal machines for pumping viscous and non-flowing, with a very high solids content.

The DHS e JHS series are the hopper rectangular version with increased auger feed screw to the hydraulics.


Suitable to pumping non flowing product up to 40% of dry that tend to create bridge or blocks that shut out, is particularly useful in the pumping product that tent to deform under load (pseudo plastic behavior).

The auger feed screw integrates a special device for joint protection.

• DHSB series: the drive is coupled directly to the pump by a flange. This solution is extremely cheap and compact; it decreases considerably installation costs and simplify maintenance operations. The forces generated by the hydraulic part are self-supported by the motor. Each motor control gear drive used is adequately selected based on their specific technical parameters and are subject to numerous duration tests with heavy loads.



JHSB Series: the drive is connected to the shaft inlet by a coupling joint. This configuration is the best solution in terms of performance and durability. All the stresses generated by the pump are absorbed by the bearings in the housing. These bearings have very high resistance against loads. They are assembled with extreme precision on the highest quality manufactured parts. It is the best solution when you want to guarantee duration and reliability, yet with greater installation space requirements. The bearing unit designed is modular and can be adapted to a DHSB Series pump with lantern. This represent the state of the art for this type of installation.





The parts in contact with

stress

and

the product of the DHS and JHS Diamond Series pumps can be

From the version in cast iron to stainless steel (AISI 304 and AISI

316). Also, in the version in cast iron, the rotating parts are still

manufactured in stainless steel AISI 420 except the auger feed

screw or on request in AISI 304 / AISI 316. In the stainless steel

version all the parts in contact with product are in AISI304 or AISI

pulsating flow are very low. The centrifugal effect is reduced to a minimum thanks to the low operating speeds and mainly the axial

The type of seals are all interchangeable on the standard pump.

Each solution was carefully engineered while taking into


consideration all the operating conditions. As well as changing the

Tensional


Patented Pin Joint: The pin-type joint, the actual heart of the single screw pump, is the best solution of its type on the market. It offers greater duration, reliability and reduced maintenance costs, managing to combine extreme compactness with unrivalled strength. Its particular manufacturing enables the sub-division of axial loads and torque in different elements, making it one of a kind. As well as the above, replacement of worn parts is cheap thanks to the bushes in the worn zones, avoiding costly replacement of parts (rotor, drive shaft, and female drive shaft. To resist high pressure in the pump casing up to 12 bar, the pin can be hydraulically balanced.



The Base plates: base plates, characterized by considerable thicknesses are very strong. Available in carbon steel or stainless steel. They can also be provided in a trolley version, with anti-vibration housing or on skids, according to the client's specifications.



Joint protection: In the DHSB or JHSB series the joint rubber sleeve and clamp are protected from a particular device integrated inside the end of the auger feed screw. This characteristic is of considerable importance because it ensures the integrity of the joint in the case of pumping of abrasive substances or with solid blunt, without the needed to add expensive optional components.



Materials:

316

are:

manufactured in various materials.

Low pulsating flows:

development of the pump.

Shaft sealing: Different sealing systems can be installed, each solution being suitable to specific use. The types available single

mechanical seal, with or without quench, double acting mechanical seal

back to back or tandem,

gland packing with or without flush.

acting

Performance: efficiency, Duration. reliability and low consumption. With the Diamond series, we have reached the maximum levels of technological development in every aspect.

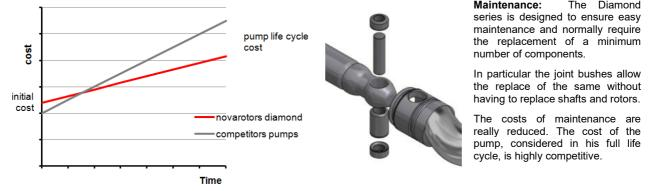
The Diamond series is based on the concept Modularity of modularity in every characteristic: hydraulic parts, casing, seals, base plates, housing, drive shafts. Each part can be manufactured in a series of variants without changing the structure of the machine, while keeping the main spare parts standard







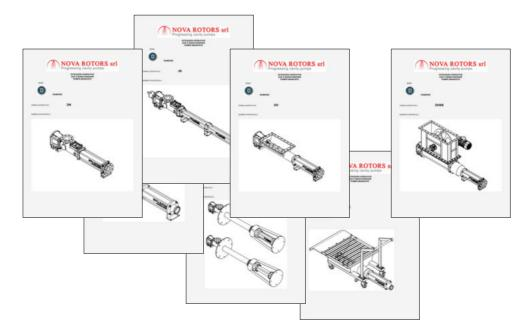
Efficiency: Maximum performance level, exceptional operating efficiency thanks to the optimum volumetric yield and high pressure and is consumption reduced to a minimum. All the Diamond series hydraulics efficiencies were calculated to guarantee the maximum found on today's market.	Versatility: The Diamond series was designed to be versatile whatever its use. For this reason, it can be set up with various options and accessories suitable for every field of application. As well as the above, the peculiar features of the single screw pump are naturally taken advantage of with various types of fluids pumped, from low to the highest viscosity, clean and containing solids varying in size and nature.	
Motorizations:AI the drives which are installed on the Diamond series have been tested for long periods and subject to strict and rigorous technical checks. We can install both electric and hydraulic motors.All the models of reducers and variators present determined characteristics in terms of strength, size of the bearings and the quality of the gears.	according the highly restrictive quality specifications. Finishes and precision of each part are the basis of each pump manufactured. All parts are subject to specific controls based on their characteristics and functionality.	
	Maintenance: The Diamond	

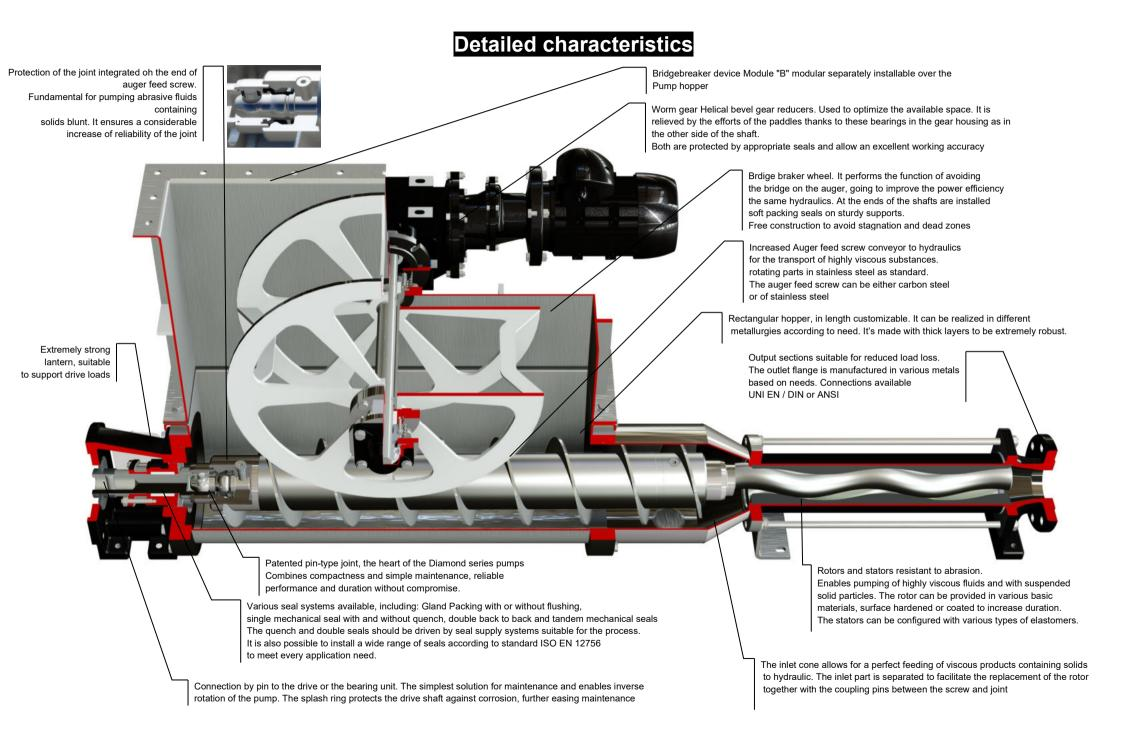


Cost *I* **benefit:** The Diamond series, thanks to the compactness of its elements combined technical success without comparison at very competitive costs. The modularity allows you to make the right solutions depending on the application to avoid paying for features you do not need, all in favor of its competitiveness.

Ease of installation: The pumps of the Diamond series are easy to install due to compactness, simplicity of operation and operational flexibility thanks to the various features included.

Detailed documentation: Each pump comes with clear and detailed operating instructions. Orders are followed by experienced and qualified staff that integrates in providing detailed documentation on demand and specific for the product supplied.







VERSION AND OPTION

Casing material

Base materials: S275JR, AISI 304, AISI 316

Materials of the sealing shaft

Base materials: AISI 420, AISI 304, AISI 316, F51(Duplex), F55 (Super Duplex) Coatings: Hardened Chrome plated HCP Chrome oxide plasma (ceramic coating)

Rotor material

Base materials: AISI 420, AISI 304, AISI 316, F51(Duplex), F55 (Super Duplex) Heat treatments: Hardening induction (only on AISI 420) Coatings: Hardened Chrome plated HCP Chrome oxide plasma (ceramic coating) Tungsten carbide HVOF

Stator material

Base materials: NBR, food grade NBR, white NBR food grade EPDM, EPDM food grade, white EPDM food grade FPM, FPM food grade HNBR, HNBR food grade SYLICON Buna-N (available on select models on request) HYPALON (available on select models on request) PTFE (available on select models on request)

Base plates

Standard Base Base with anti-vibration housing (feet spacer) Base with risers Skid with lifting devices Cart for industrial sector (trolley) (For details, see the brochure constructive options, equipment and installations)

Connections

Flange UNI 2278 PN16 for pumps at 1 and 2 stage Flange UNI 2284 or 6084 PN40 for outlet unions for pumps at 4 stage Flange UNI 2285 PN64 for outlet unions for pumps at 8 stage Flange ASME B16.5 #150 for pumps at 1 and 2 stage Flange ASME B16.5 #300 for outlet unions for pumps at 4 and 8 stage Threaded connection GAS BSP

Sealing system

Gland packing seal B01 Gland seal with flushing B02 (flush required) Single mechanical seal G0K9 (flush recommended) Single mechanical seal with Quench Q0K9 (buffer-Quench-pot required) Back-to-back double mechanical seal D0K9 (pressurized flushing required) Tandem double mechanical seal K0K9 (buffer / flush required) Single or double cartridge seals Seal supply systems are available (For construction details, see the brochure sealing systems and seals)

Optional for coupling rod

Joint protection Coupling rod with feed screw Ribbon auger feed screw (For details, see the brochure constructive options, equipment and installations)

Protection devices

Temperature probe for dry running protection (standard in the ATEX version) Flow switch Pressure switch (For details, see the brochure constructive options, equipment and installations)

Control device

Control panel Control panel with inverter Drive with integrated inverter (For details, see the brochure constructive options, equipment and installations)

Equipment and optional

Stator heating jacket Heating jacket for hopper Stainless steel stator cover Tangential flanged connection or with threaded connection Quench Pot flushing Stainless steel lantern Hermetic lantern Carter to protect the motorization CIP connection Outlet eccentric pipe Separate entrance (For details, see the brochure constructive options, equipment and installations)

Certifications

CE ATEX



FEATURES OF USE

Operating range

Flow Up to 315 m³/h Pressure Up to 24 bar for the standard series (48bar for the series K8) Temperature from -40°C until to 150°C

Typical applications

Sewage sludge Water Treatment Industrial sludge Detergents and product for chemical industry Product of papermaking industry Agriculture Product derived from petro-chemical Marine Industry

TABLE OF MODELS

Flow and pressure

Size	Model	Qmax 2 bar [m³/h]	rpm max	P max [bar]
	1L1	4,9	1400	6
D020	05K2	2,5	1400	12
	025K4	0,7	800	24
D025	2L1	6,9	1000	6
	1K2	9,4	1000	12
	05K4	1,5	800	24
	025K8	0,5	600	48
D030	4L1	11	800	6
	2K2	5,6	800	12
	1K4	2,2	600	24
	05K8	1	500	48
	10L1	16,5	600	6
	4K2	8,5	600	12
D040	2K4	3,7	500	24
0040	1K8	1,5	400	48
	16L1	23,5	600	6
	8K2	12	600	12
	20L1	28	500	6
	10K2	14	500	12
D060	4K4	5,7	400	24
DUGU	2K8	2,6	350	48
	30L1	33	500	6
	16K2	16,5	500	12
	40L1	43	400	6
	20K2	20	400	12
D120	10K4	10	350	24
	4K8	5	350	48
	60L1	63,5	400	6
	30K2	32	400	12
D300	80L1	76	350	6
	40K2	38	350	12
	20K4	15,4	300	24
	10K8	8,5	300	48
	120L1	110	350	6
	60K2	55	350	12
D400	160L1	140	350	6
	80K2	78	350	12
	40K4	33	300	24
	20K8	16	300	48
	240L1	230	350	6
	120K2	115	350	12
D500	320L1	220	300	6
	160K2	120	300	12
	80K4	66	250	24
	40K8	33	250	48
	480L1	315	300	6
	240K2	155	300	12



Via Carlo Cattaneo, 19/25 36040 SOSSANO (VI) ITALY

Phone: Fax: E-Mail: Web site: +39-0444-888151 +39-0444-888152 info@novarotors.com www.novarotors.com





CEC 07 ATEX 110 - REV.1